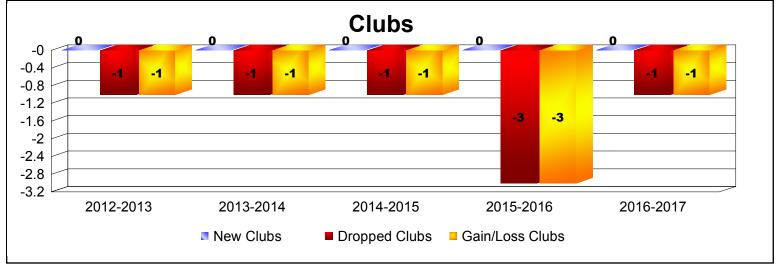
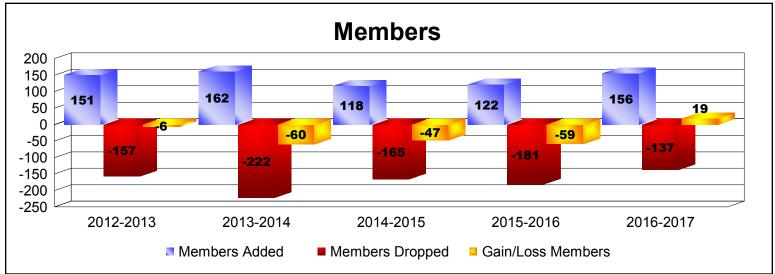
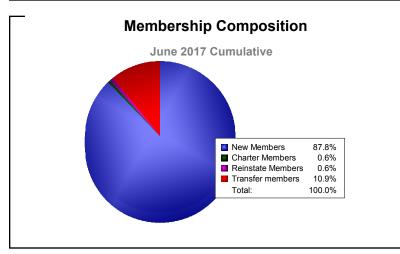
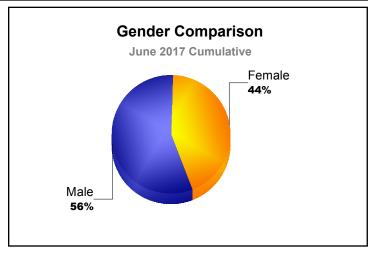
District 201W1 As of June 2017 Cumulative

Year	New Clubs	Dropped Clubs	Gain/ Loss Clubs	New Members	Charter Members	Reinstate Members	Transfer Members	Total Member Added	Total Members Dropped	Gain/ Loss Members
2012-2013	0	-1	-1	125	0	7	19	151	-157	-6
2013-2014	0	-1	-1	132	5	7	18	162	-222	-60
2014-2015	0	-1	-1	98	1	5	14	118	-165	-47
2015-2016	0	-3	-3	104	3	4	11	122	-181	-59
2016-2017	0	-1	-1	137	1	1	17	156	-137	19
Average	0	-1	-1	119	2	5	16	142	-172	-31









MBR0065 Page 1 of 1 7/21/2017 12:53:31PM